# EVERLIGHT EVERLIGHT

## **DATASHEET**

## ELUC1414NGE Series



### Introduction

The ELUC1414NGE product series is a ceramic based LED with high quality and reliability that suitable for UV application.

### **Features**

- ♦ High power UVC LED
- ◆ Dimension 1.4mm\* 1.4mm\* 1mm
- ESD protection up to 2KV
- Typical viewing angle: 150°
- RoHS compliant
- Pb free
- ◆ Compliance with EU REACH
- ◆ Compliance Halogen Free (Br<900ppm,Cl<900ppm,Br+Cl<1500ppm)

### **Applications**

UV Sterilization



### **Product Nomenclature**

## ELUC1414NGE-P7080Q05570040-S21M

EL = Everlight

UC = UVC

1414 = 1.4mm x 1.4mm Package

N = Package Material: AIN

G = Coating: Ag

E = Angle: 150°

P = Peak Wavelength

7080= Wavelength Range: 270~280nm

Q0 = Minimum Radiant Flux Spec: 4mW

5570 = Forward Voltage Spec: 5.5~7.0V

040= Forward Current: 40mA

S = Chip Type: Submount

2 = Chip Size: 20x10 mil

1 = Chip QTY: 1 chip

M = Process Type: Molding



## **Absolute Maximum Ratings**

Parameter	Symbol	Ratings	Unit
Max. DC Forward Current (mA)	I <sub>F</sub>	100	mA
Max. ESD Resistance	V <sub>B</sub>	2000	V
Max. Junction Temperature	TJ	90	°C
Thermal Resistance	Rth	20	°C/W
Operating Temperature	T <sub>Opr</sub>	-30 ~ +85	°C
Storage Temperature	T <sub>Stg</sub>	-40 ~ +100	°C

## PN of the ELUC1414NGE series: UVC LEDs

Order Code of ELUC1414	Minimum	Typical	Maximum	Peak	Forward	Forward
	Radiant	Radiant	Radiant	Wavelength	Voltage	Current
	Flux (mW)	Flux (mW)	Flux (mW)	(nm)	(V)	(mA)
ELUC1414NGE-P7080Q05570040-S21M	4	5	6	270-280	5.5-7.0	40



# **Product Binning Radiant Flux Bins**

Bin Code	Minimum Radiant Flux (mW)	Maximum Radiant Flux (mW)
Q0B	4	6

### Notes:

- 1. Radiant flux measurement tolerance: ±10%.
- 2. Forward voltage bins are defined at  $I_F$ = 40mA operation.

**Peak Wavelength Bins** 

Bin Code	Minimum Peak Wavelength (nm)	Maximum Peak Wavelength (nm)
U27A	270	275
U27B	275	280

#### Notes:

- 1. Peak Wavelength measurement tolerance: ±1nm.
- 2. Forward voltage bins are defined at  $I_F$ = 40mA operation.

**Forward Voltage Bins** 

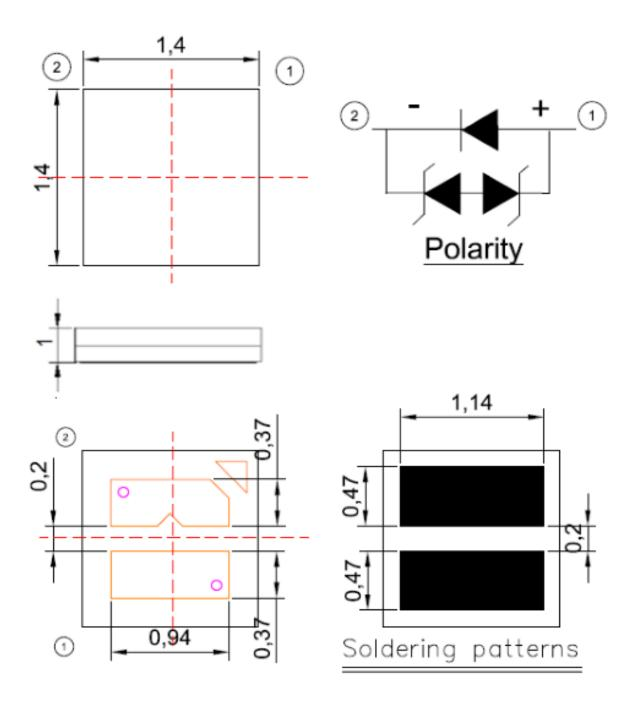
Bin	Minimum Forward Voltage (V)	Maximum Forward Voltage (V)
5560	5.5	6.0
6065	6.0	6.5
6570	6.5	7.0

### Notes:

- 1. Forward voltage measurement tolerance: ±2%.
- 2. Forward voltage bins are defined at  $I_F$ = 40mA operation.



### **Mechanical Dimension**



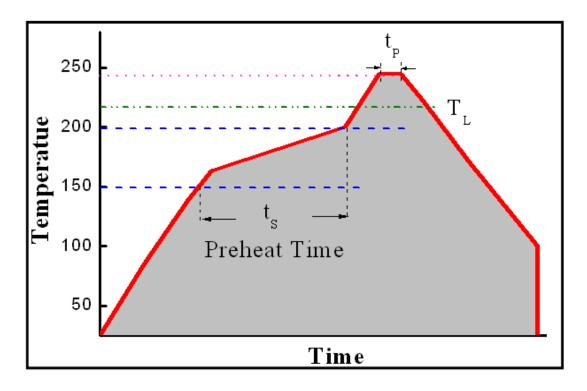
- 1. Dimensions are in millimeters.
- 2. Tolerances unless mentioned are ± 0.2mm
- 3. Pad Configuration 1: Anode ,2: Cathode



### **Reflow Soldering Characteristics**

### **For Reflow Process**

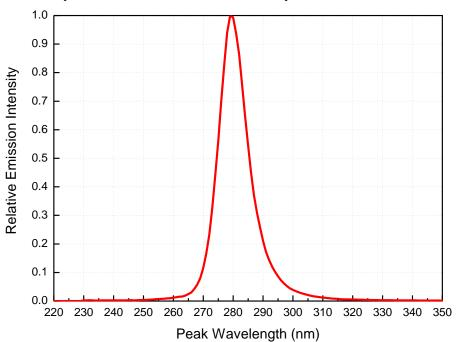
- a. ELUC series are suitable for SMT processes.
- b. Curing of glue in oven must be according to standard operation flow processes.



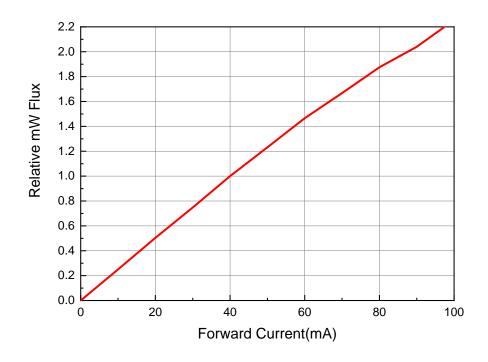
Profile Feature	Lead Free Assembly
Ramp-Up Rate	<b>2-3</b> ℃/S
Preheat Temperature	<b>150-200</b> ℃
Preheat Time (t <sub>S</sub> )	<b>60-120</b> S
Liquid Temperature (T <sub>L</sub> )	<b>217</b> ℃
Time maintained above T <sub>L</sub>	<b>60-90</b> S
Peak Temperature (T <sub>P</sub> )	<b>240</b> ±5 ℃
Peak Time (t <sub>P</sub> )	Max <b>20</b> S
Ramp-Down Rate	<b>3-5</b> ℃/S

- c. Reflow soldering should not be done more than twice.
- d. In soldering process, stress on the LEDs during heating should be avoided.
- e. After soldering, do not bend the circuit board.

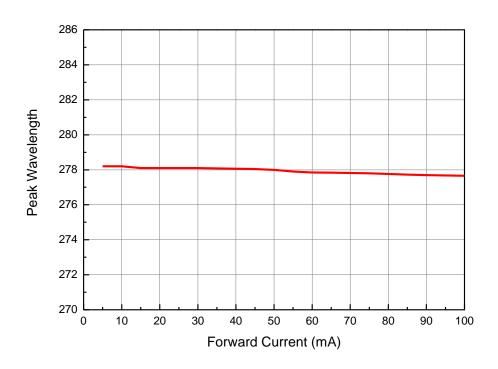
Typical Characteristics Curves
Spectrum @ Thermal Pad Temperature = 25°C



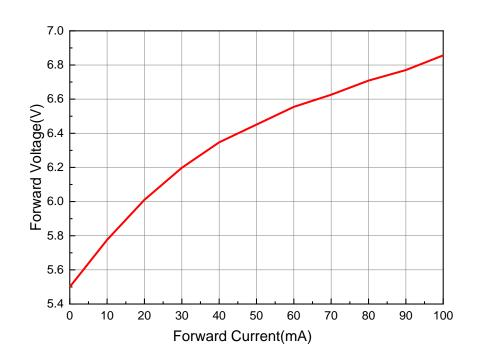
Typical Relative mW Flux vs. Forward Current @ Soldering Pad Temperature = 25℃



## Peak Wavelength vs. Current @ Soldering Pad Temperature = 25℃

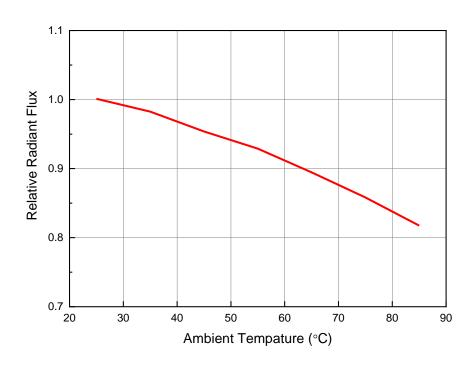


## Forward Current vs. Forward Voltage @ Soldering Pad Temperature = 25℃

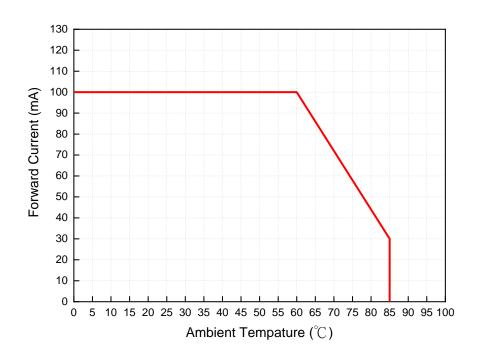




### Relative Radiant Flux vs. Ambient Temperature

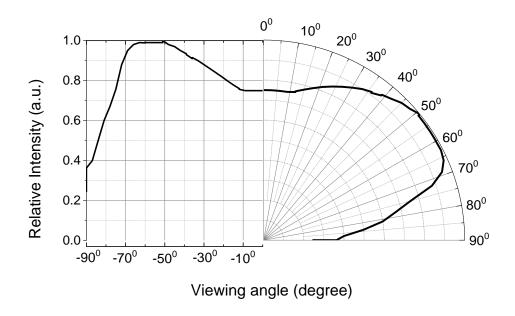


### **Derating Curve**





## Typical Radiation Patterns Typical Diagram Characteristics of Radiation for ELUC3535NUB



#### Notes:

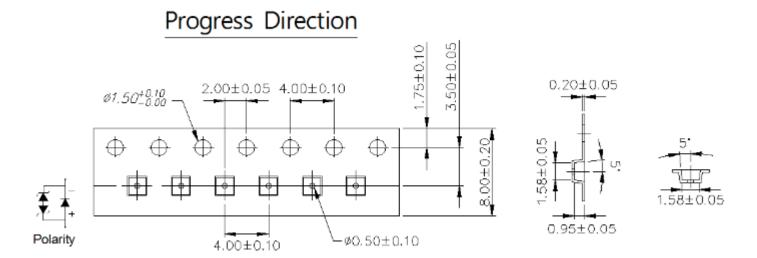
- 1. 20<sub>1/2</sub> is the off axis angle from lamp centerline where the luminous intensity is 1/2 of the peak value.
- 2. View angle tolerance is  $\pm 5^{\circ}$ .



## **Emitter Tape Packaging**

## **Carrier Tape Dimensions as the following:**

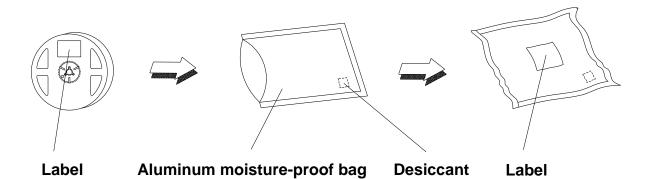
Reel: 1000 pcs



#### Notes:

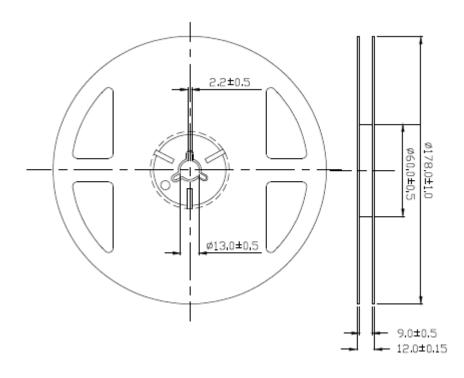
- 1. Tolerance unless mentioned is ±0.2mm;
- 2. Minimum packing amount is 1000 pcs per reel

### **Moisture Resistant Packaging**





### **Emitter Reel Dimensions**



#### Notes:

- 1. Dimensions are in millimeters.
- 2. Tolerances unless mentioned are ±0.2mm.

### **Product Labeling**

## **Label Explanation**

CPN: Customer Specification (when required)

P/N: Everlight Production Number

QTY: Packing Quantity


CAT: Luminous Flux (Brightness) Bin

HUE: Color Bin

REF: Forward Voltage Bin

LOT No: Lot Number

MADE IN TAIWAN: Production Place





### **Storage Conditions**

- Before the package is opened: The LEDs should be stored at 30°C or less and 60%RH or less after being shipped from Everlight and the storage life limits are 1 year. The LEDs can be stored up to 3 years if in a sealed container with a nitrogen atmosphere and moisture absorbent material.
- After opening the package: The LED's floor life is 168H under 30°C or less and 60% RH or less. If unused LEDs remain, it should be stored in moisture proof packages.
- If the moisture absorbent material (silica gel) has faded away or the LEDs have exceeded the storage time, baking treatment should be performed using the following conditions. Baking treatment: 60±5°C for 24 hours.

### **DISCLAIMER**

- EVERLIGHT reserves the right(s) on the adjustment of product material mix for the specification.
- The product meets EVERLIGHT published specification for a period of twelve (12) months from date of shipment.
- The graphs shown in this datasheet are representing typical data only and do not show guaranteed values.
- When using this product, please observe the absolute maximum ratings and the instructions for using outlined in these specification sheets. EVERLIGHT assumes no responsibility for any damage resulting from the use of the product which does not comply with the absolute maximum ratings and the instructions included in these specification sheets.
- These specification sheets include materials protected under copyright of EVERLIGHT. Reproduction in any form is prohibited without obtaining EVERLIGHT's prior consent.
- This product is not intended to be used for military, aircraft, automotive, medical, life sustaining or life saving applications or any other application which can result in human injury or death. Please contact authorized EVERLIGHT sales agent for special application request.